Oregon achieves . . . together!

OREGON AT-A-GLANCE SCHOOL PROFILEMonroe Grade School

PRINCIPAL: Kathi Holvey | GRADES: K-8 | 600 Dragon Dr, Monroe 97456 | 541-847-5139



Students We Serve



DEMOGRAPHICS

Students <1% Teachers 0% Asian 1% Teachers 0% Black/African American 0% Students 0% Teachers 0% Hispanic/Latino 31% Teachers 5% Multiracial 3% Teachers 0% Native Hawaiian/Pacific Islander Students Students 0% Teachers 0% White 64% Teachers 95%	American Indian/Alaska Native			
Asian Students 1% Teachers 0% Black/African American Students 0% Teachers 0% Hispanic/Latino Students 31% Teachers 5% Multiracial Students 3% Teachers 0% Native Hawaiian/Pacific Islander Students 0% Teachers 0% White Students 0% Students 0% Teachers 0% Students 0% Teachers 0% White	Students		<1%	
Students 1% Teachers 0% Black/African American 0% Students 0% Hispanic/Latino 31% Students 31% Teachers 5% Multiracial 3% Teachers 0% Native Hawaiian/Pacific Islander Students 0% Teachers 0% White 5tudents Students 64%	Teachers		0%	
Teachers 0% Black/African American Students 0% Teachers 0% Hispanic/Latino Students 31% Teachers 5% Multiracial Students 3% Teachers 0% Native Hawaiian/Pacific Islander Students 0% Teachers 0% White Students 64%	Asian			
Black/African American Students 0% Teachers 0% Hispanic/Latino Students 31% Teachers 5% Multiracial Students 3% Teachers 0% Native Hawaiian/Pacific Islander Students 0% Teachers 0% White Students 64%	Students		1%	
Students 0% Teachers 0% Hispanic/Latino Students 31% Teachers 55% Multiracial Students 33% Teachers 0% Native Hawaiian/Pacific Islander Students 0% Teachers 0% White Students 64%	Teachers		0%	
Teachers 0% Hispanic/Latino Students 31% Teachers 5% Multiracial Students 3% Teachers 0% Native Hawaiian/Pacific Islander Students 0% Teachers 0% White Students 64%	Black/African American			
Hispanic/Latino Students 31% Teachers 5% Multiracial Students 3% Teachers 0% Native Hawaiian/Pacific Islander Students 0% Teachers 0% White Students 64%	Students		0%	
Students 31% Teachers 5% Multiracial Students 3% Teachers 0% Native Hawaiian/Pacific Islander Students 0% Teachers 0% White Students 64%	Teachers		0%	
Teachers 5% Multiracial 3% Students 3% Teachers 0% Native Hawaiian/Pacific Islander Students Teachers 0% White 64%	Hispanic/Latino			
Multiracial Students 3% Teachers 0% Native Hawaiian/Pacific Islander Students 0% Teachers 0% White Students 64%	Students		31%	
Students 3% Teachers 0% Native Hawaiian/Pacific Islander Students 0% Teachers 0% White 64%	Teachers		5%	
Teachers 0% Native Hawaiian/Pacific Islander Students 0% Teachers 0% White Students 64%	Multiracial			
Native Hawaiian/Pacific Islander Students 0% Teachers 0% White Students 64%	Students		3%	
Students 0% Teachers 0% White Students 64%	Teachers		0%	
Teachers 0% White Students 64%	Native Hawaiian/Pacific Islander			
White Students 64%	Students		0%	
Students 64%	Teachers		0%	
	White			
Teachers 95%	Students		64%	
	Teachers		95%	

20% Ever English Learners

with

Disabilities



Languages Spoken

>95%

11% 96% Required

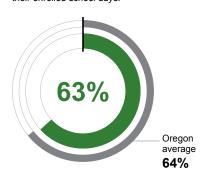
Required Childhood Vaccinations

Free/ Reduced Price Lunch

*<10 students or data unavailable

REGULAR ATTENDERS

Students who attended more than 90% of their enrolled school days.



Academic Progress

INDIVIDUAL STUDENT PROGRESS

Year-to-year progress in English language arts and mathematics.

Data not available in 2021-22

Academic Success

School Environment

CLASS SIZE

Median class size.

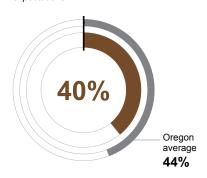
ENGLISH LANGUAGE ARTS

Oregon

average

22

Students meeting state grade-level expectations.



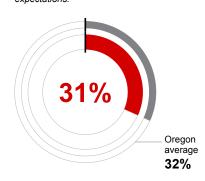
School Goals

By June 1, 2025, 60% of all students in grades K-6 will be reading at benchmark according to Acadience Spring benchmark data. By June 1, 2025, 65% of all students in grades K-8 will be at benchmark according to Acadience/EasyCBM Spring benchmark data

By June 1, 2025, 72% of all students in grades 7-8 will be reading at benchmark according to EasyCBM Spring benchmark data. We will increase parent involvement by 20% over the next three years, from 100 to 120 volunteers.

MATHEMATICS

Students meeting state grade-level expectations.

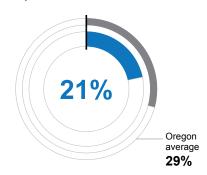


State Goals

The Oregon Department of Education is partnering with school districts and local communities to ensure a 90% ontime, four year graduation rate by 2025. To progress toward this goal, the state will prioritize efforts to improve attendance, provide a well-rounded education, invest in implementing culturally responsive practices, and promote continuous improvement to close opportunity and achievement gaps for historically and currently underserved students.

SCIENCE

Students meeting state grade-level expectations.



Safe & Welcoming Environment

Our school strives to ensure all students and their parents feel welcome by having available bilingual staff in our school. Interpreters are provided for parent conferences and other school meetings where parents are present. Second Steps is taught K-8 and K-3 teachers also teach the PAX social emotional program. We also have a Parent Liaison, School Counselor, and Trillium Therapist available to provide on-going support to our students, parents, and staff

OREGON AT-A-GLANCE SCHOOL PROFILE CONTINUED

Monroe Grade School

Outcomes

2021-22

Our Staff (rounded FTE)



17
Teachers



8
Educational assistants



Counselors/ Psychologists



80%
Average teacher retention rate

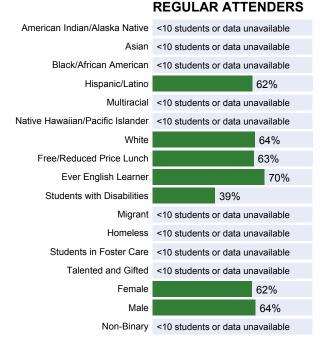


61%
% of licensed teachers
with more than 3 years
of experience




Yes
Same principal in the last 3 years


DEOULAR ATTEMPT



ENGLISH LANGUAGE ARTS



MATHEMATICS



About Our School

BULLYING, HARASSMENT, AND SAFETY POLICIES

We implement Second Steps in all K-8 classrooms. In addition, we have an active PBIS system that recognizes students for being safe, respectful, and responsible. Our grades K-3 also implement PAX. PAX stands for Peace, Productivity, Health, and Happiness. Second Steps, PBIS, and PAX work side-by-side to support our students social emotional well-being.

EXTRACURRICULAR ACTIVITIES

- · 5th-8th Grade Athletics
- · Robotics Club
- · Student Leadership Middle School
- · SMILE Club
- · Drama

PARENT ENGAGEMENT

We have an active parent group that meets monthly and supports the school in providing field-trips, additional resources for teachers, and much more. In addition, we strive to increase parent involvement through active communication and community outreach. Parents are encouraged to participate in the classrooms and all school activities. Partnership is crucial in student academic achievement and engagement.

COMMUNITY ENGAGEMENT

Each year we have a Food Drive to support the Monroe families in providing holiday meals. In addition, we have various school activities such as Science Night and our annual Winter Concert that the community is invited to attend. These events are highly attended!